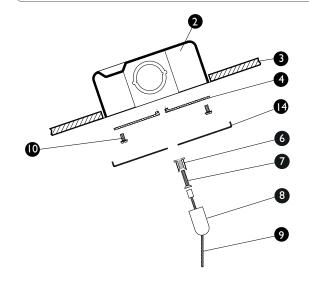


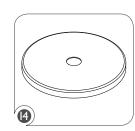
# PENDANT FIXTURES - SLOPED CEILING MOUNTING GUIDE

SLOPE CEILING - CABLE JUNCTION BOX

#### POWER FEED

### NON POWER SUSPENSION





4 1/4" canopy

### PARTS LIST

- Armored cable & connector (by others)
- 4"octogon junction box (by others)
- 3 Ceiling surface material (by others)
- 4 Junction box crossbar
- 6 4 1/4" canopy power feed
- 6 Coupler cap
- Coupler screw
- Swivel coupler housing
- Aircraft cable
- (i) Junction box crossbar screws
- Plastic grommet
- Power cord
- Wire Nuts
- 4 1/4" canopy non power feed



Junction box crossbar



4 I/4" canopy - power feed Coupler cap





Coupler screw



Swivel coupler housing



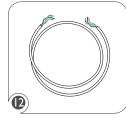
Aircraft cable



Crossbar screw



Plastic grommet



Power cord



Wire nuts

FILE NAME:PENDANT.SLOPED.MOUNT.GUIDE

February 28, 2012

1.800.263.AXIS [T] 514.948.6272 [F] 514.948.6271 www.axislighting.com LIGHTING



RISK OF FIRE AND ELECTRICAL SHOCK. FIXTURE MUST BE INSTALLED BY A QUALIFIED ELECTRICIAN ONLY IN ACCORDANCE WITH NATIONAL, LOCAL BUILDING AND ELECTRICAL CODES. DISCONNECT POWER AT ELECTRICAL PANEL BEFORE SERVICING.



Product design and development is an ongoing process at Axis Lighting. We reserve the right to change specifications. Contact Axis for the latest product information.

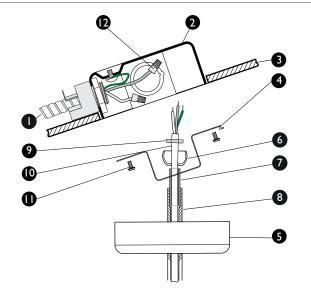
© 2010 Axis Lighting Inc.



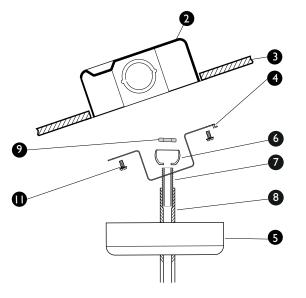
# **PENDANT FIXTURES - SLOPED CEILING MOUNTING GUIDE**

# SLOPE HEIGHT CEILING - STEM JUNCTION BOX

#### POWER FEED



### NON POWER SUSPENSION

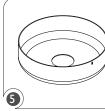


### PARTS LIST

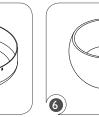
- Armored cable & connector (by others)
- 4"octogon junction box (by others)
- 3 Ceiling surface material (by others)
- 4 Junction box crossbar
- 6 4 I/4" Canopy stem
- 6 Stem swivel ball
- Stem 3/8" threaded nipple
- Stem
- Stem swivel nut
- Power cord
- Crossbar screw
- Wire nut



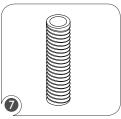
Junction box crossbar



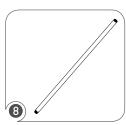
4 I/4" canopy - stem



Stem swivel ball

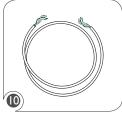


Stem 3/8" threaded nipple





Stem swivel nut



Power cord



Crossbar screw



Wire nut

FILE NAME:PENDANT.SLOPED.MOUNT.GUIDE

1.800.263.AXIS

[T] 514.948.6272

[F] 514.948.6271

February 28, 2012

WARNING:

RISK OF FIRE AND ELECTRICAL SHOCK. FIXTURE MUST BE INSTALLED BY A QUALIFIED ELECTRICIAN ONLY IN ACCORDANCE WITH NATIONAL, LOCAL BUILDING AND ELECTRICAL CODES. DISCONNECT POWER AT ELECTRICAL PANEL BEFORE SERVICING.

