

# $\mathbf{EXTEND}^{\mathsf{TM}}$

Graceful lines of light for seamless transitions from indoors to outdoors







- 02 \_\_ Outdoor Series
- 04 \_\_\_ About Extend™
- 08 \_\_\_ From indoors to outdoors
- 12 \_\_\_ Product Features
- 20 \_\_\_ Product Matrix

## Bring out the light

Axis Lighting is proud to introduce **EXTEND™** the Outdoor series, a growing luminaire category designed to brave the elements with elegance and optimally effective illumination.

These all-weather commercial lighting tools – including all-new Extend™ – bring the fluid design and minimalist style of interior lighting to the building façade, while maintaining a consistent architectural look.

As a strategic partner, we deliver appealing, high-performance Outdoor Series solutions that meet all the requirements - including IP66 enclosure ratings and optics precision engineered for glare-free safety – to make your exterior lighting vision a reality. With Axis Lighting, form and function combine to provide lighting innovations you can work with and customize to fit your needs.

### **IP66**

- · Protected from total dust ingress
- Protected from high-pressure water jets from any direction



- · Protected against 20 joules impact
- · Equivalent to impact of 5 kg mass dropped from 400 mm above impacted surface



## Weather-resistant lighting design tools

Architectural outdoor luminaires creating graceful lines of light that support visual continuity between interior lighting and outdoor applications. The wide choice of optics allows you to further customize the illuminated environment.

- **⊘** Architectural square profiles
- Sealed IP66-rated construction
- **⊘** IK10 impact protection available
- **⊘** Choice of five different optic options
- **Ost-effective outdoor lighting solutions**
- Available in continuous runs





EXTEND 4 Pendant in the carpark combines with EXTEND 2 Wall in the background to enhance private garage spaces.



EXTEND 4 Wall complements special-purpose areas including barbecue nooks.



# Connecting the inside to the outside

Our signature family of Beam luminaires, known for its appealing linear layouts indoors, is now available in a version that can withstand harsh weather conditions: Designed for water-resistant, IP66-rated outdoor applications, Extend™ is also suited for wet/damp indoor environments.

By definition, Extend luminaires support the creation of stunning exterior LED lighting designs, but they also enable the formation of seamless, style-matched transitions from indoor applications to outdoor spaces, namely from Beam 2 Square to Extend 2, and from Beam 4 to Extend 4.

#### Outdoor **Applications**


Terminal areas • Railway stations

- Bus stops Public spaces
- Restaurant terraces
  Rooftop restaurants
  - Outdoor swimming pools
  - Outdoor shopping malls and strip malls
    - · Commercial streets · Gas stations
    - EV charging stations
      Soffits, etc.


#### **Wet Indoor Environments**

Indoor swimming pools • Subway stations • Gyms • Spas • Indoor garages • Sports complexes, etc.





EXTEND 4 meets the requirements of swimming pool environments.

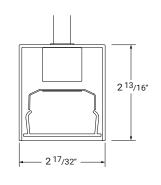


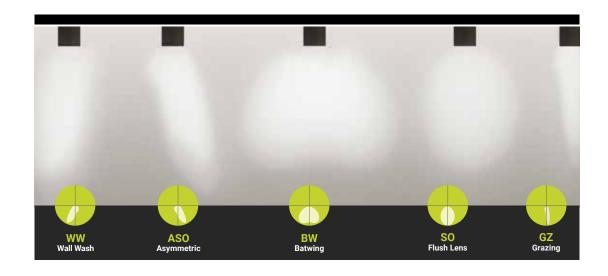


EXTEND 4 Wall produces subtle glow on façade.

EXTEND 2 Recessed adds style to high-end shower rooms.

## Extend™ 2





#### **Highlights**

- Extend 2 aperture width: 2 17/32"
- Lengths from 2' to 12' / System runs available
- Opinion Direct
- Optics: Flush (SO), Wall Wash, Grazing, Batwing, Asymmetric
- ✓ Integral driver
- Sealed end cap with tamper proof hardware
- Optional IK10 impact protection
- ☑ IP66 rating suitable for harsh weather conditions
- Temperature range: -40°C to 50°C
- Natatorium finish available

#### **Finishes**



White



Black



Custom















# Creating safer environments with style

Built tough to withstand the most severe weather, Extend™ luminaires are well suited to many outdoor lighting applications as well as certain indoor uses, such as wayfinding in indoor parking areas, subway stations and staircases

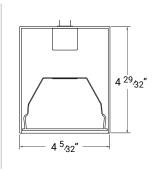
#### Mounting types available:

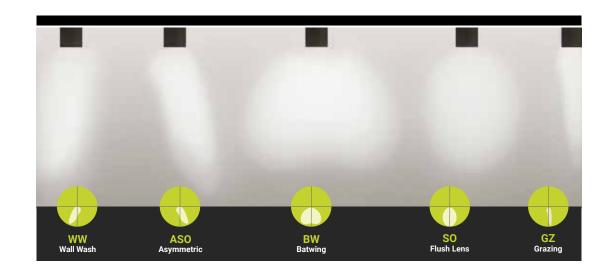
- Pendant
- Recessed
- Surface
- Wall





### Extend™ 4





#### Highlights

- Extend 4 aperture width: 4 5/32"
- Lengths from 2' to 12' / System runs available
- Opinion Direct
- Optics: Flush (SO), Wall Wash, Grazing, Batwing, Asymmetric
- ✓ Integral driver
- Sealed end cap with tamper proof hardware
- Optional IK10 impact protection
- ☑ IP66 rating suitable for harsh weather conditions
- Temperature range: -40°C to 50°C
- Natatorium finish available

#### **Finishes**



White



Black



Custom
















Create visual continuity between EXTEND 2 Pendant and Beam 2 Square Surface.

Colors shown here are for reference purposes only. To make your selection, it is recommended to use a physical RAL color chart.



EXTEND 4 Surface is ideal for wayfinding in bus terminals and other transport hubs.



Product	lmage	Cross-section	Sizes	Product ID
EXTEND™ 2 Pendant		2 13/16"	2' to 12' 1" increments System runs	EX2PD
EXTEND™ 2 Recessed		2 17/32" ————————————————————————————————————	2' to 12' 1" increments System runs	EX2R
EXTEND™ 2 Surface		2 13/16*	2' to 12' 1" increments System runs	EX2S
EXTEND™ 2 Wall		9/16" + + + + + + + + + + + + + + + + + + +	2' to 12' 1" increments System runs	EX2WD

Product	Image	Cross-section	Sizes	Product ID
EXTEND™ 4 Pendant		4 29/32"	2' to 12' 1" increments System runs	EX4PD
EXTEND™ 4 Recessed		4 29/32* 4 5/32* 4 1/4*	2' to 12' 1" increments System runs	EX4R
EXTEND™ 4 Surface		4 2 2 2 2 2 2 2 2 2 2 2 2 2 2 2 2 2 2 2	2' to 12' 1" increments System runs	EX4S
EXTEND™ 4 Wall		42923	2' to 12' 1" increments System runs	EX4WD

#### **About Axis Lighting**

Founded in 1991 and still family owned and managed, Axis is an important source for architectural lighting across North America and around the globe.

Over the last decade, the company has exhibited remarkable growth thanks to its commitment to Design Flexibility, Optimal Energy Efficiency and Responsive Customer Care. That leadership effort now extends to developing innovative lighting products and technologies, such as SurroundLite<sup>TM</sup>, Pose® ribbons of light and StencilFlex®, on an ongoing basis.

On the strength of a broad and expanding product line, Axis has successfully completed lighting projects for high-profile clients including Apple, Chrysler, The Empire State Building, Google, Hyundai, Time Warner and McGill University, among many others.

Axis has the drive and the expertise to meet your needs and provide architectural lighting... your way.



Scan the QR code to learn more about Axis Lighting.

